

Installation, Operation and Maintenance Manual. DrainMinor Range

DrainMinor 30 (240V) Part No 111	SECTION 1
DrainMinor 30 SL (240V) Part No 113	SECTION 2
DrainMinor C (240 V) (Combi Oven Pump) Part No 113C	SECTION 3
DrainMinor S (240V)(Shower Pump) Part No 113S	SECTION 4

Pump Technology Ltd. Unit 56, Youngs Industrial Estate, Aldermaston, Berks RG7 4PW **Telephone: 0118 982 1555** Email: support@pumptechnology.co.uk - Web: www.pumptechnology.co.uk



INSTALLATION GUIDELINES:

The DrainMinor should be positioned on a firm level surface. The unit must be located lower than the outflow of the appliances served so as to provide a gravity fall into the unit. It is extremely important to site the DrainMinor with access in mind in the event of maintenance being required.

ON DELIVERY:

Remove lid, check pump is correctly positioned and connecting pipework has not been damaged in transit.

INLET CONNECTIONS:

Inlets can be positioned on the DrainMinor to suit your site requirements. All inverts should be brought into the tank (using tank connectors) at the highest possible level from the floor. See technical info on each product for minimum invert level. Ensure that the inflow of water is not directed onto the float mechanism.

NOTE:

No connections to be put through the lid as this inhibits easy removal of the lid for cleaning tank. (Note: tank MUST be positioned in such a way that lid can be removed easily to allow access to tank interior and pump cleaning)

DISCHARGE CONNECTION:

The tank has a 1.1/4" BSP male thread discharge outlet. (NRV supplied is female thread). Plastic non-return valve supplied in the horizontal position, we recommend that this is fitted in the vertical position on the first lift. All pipework must be run in UPVC solvent weld.

IMPORTANT:

Any bends in the rising main must be slow radius swept 90's. If the discharge pipework connects to a soil stack, manhole, etc. below the discharge outlet of the tank, an anti-syphon valve must be fitted to the highest point of the discharge pipework.

COMBINATION OVEN:

For use with a combination oven a tundish would need to be installed on the inlet. This will stop the hot water within the pipework changing the cooking times.

ELECTRICAL CONNECTION:

A qualified person in accordance with the Institute Of Electrical Engineers Regulations should connect the unit to the appropriate mains supply taking into account all the electrical information provided.

IMPORTANT:

All pump systems must be used with an appropriate motor rated protection device. VENTING Unit is complete with an integrated carbon vent.

MAINTENANCE:

Before any inspection or maintenance please ensure the power supply is turned off. The collecting tank should be inspected at least every 4 weeks. All debris, fats and grease should be removed.

Maintenance every 6 to 12 months depending upon the nature of the application is recommended.

For scheduled inspection / cleaning and maintenance please call Pump Technology Services Ltd. (Direct Line) **Tel 0118 3385 724** Fmail

team@pumptechnologyservices. co.uk





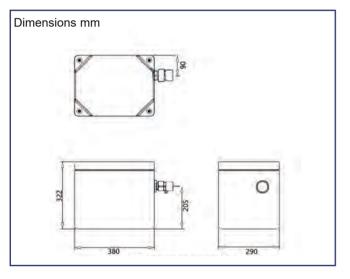
DRAINMINOR 30 (240V) (Wastewater Pumping System)



DrainMinor 30 (240V) Part No. 111 (Wastewater Pumping System.)

General Description:

DrainMinor 30 (240V) features a heavy-duty tank and submersible pump for automatically pumping wastewater from kitchens, teapoints, etc.



Good for the Environment:

DrainMinor tanks are made from Recyclable Polyethylene.

Recycling polyethylene is highly cost effective and therefore successful. It is greener than incineration, far more ecofriendly than landfill disposal and easier to use when manufacturing products such as toys, recycling bins, envelopes and much more.

Tank:

Manufactured from recyclable polyethylene and fully rigged with internal pipe work and non-return valve. The lid is held in place with easy-to-remove hand screws and sits on a custom moulded, fitted rubber seal.

Tank Inlets:

To suit site layout, all inverts should be brought into the side of the tank by drilling a hole and using an appropriate tank connector. Minimum invert height 110 mm.

Tank Outlet:

Fitted 1¼ " BSP male thread discharge outlet (NRV supplied female thread)

Tank Venting:

The tank is fitted with its own vent.

Pump Technology Ltd. - 0118 9821 555 - www.pumptechnology.co.uk





DATA SHEET DRAINMINOR 30 (240V) (Wastewater Pumping System)

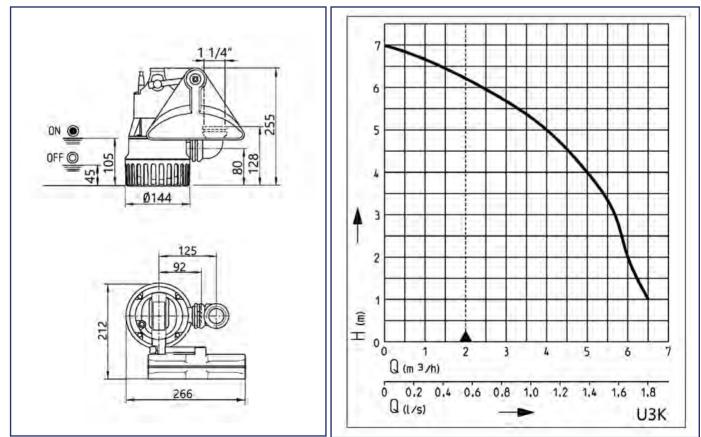
Pump:

- Cooling jacket for motor housing
- Flushing device activatable and deactivatable
- Variable discharge branch with closable ventilation
- Run dry protection
- EIP Technology
- Moisture sealed cable inlet
- Fluid temperature 35 °C, temporarily 60 °C (10 min.)

Description:

The heavy duty centrifugal submersible drainage pump U3 KS is suitable for dealing with wastewater and capable of handling soft solids up to 10mm in particle size.

Dimensions/switching points U3 (mm)



Pump Technology Ltd. - 0118 9821 555 - www.pumptechnology.co.uk







DATA SHEET DRAINMINOR 30 (240V) (Wastewater Pumping System)

Scope of Supply

Pump ready for connection acc. to EN 12050 with 90° , $1\frac{1}{4}^{"}$ female connection elbow, 4m cable and automatic level float switch.

Mechanical Data						
Pump	Vertical single stage		Run dry protectio	n	Yes	
Free Passage	10 mm		Shaft		Stainless	Steel
Bearing	Ball bearing, grease- lubricated		Impeller Motor housing		Vortex im Stainless	peller, GFK Steel
Seal on motor side	Rotary shaft seal		Pump housing		GRP	
Oil chamber	Yes		Submersible		Yes	
Seal on medium side	2-fold rotary shaft sea	I	Pressure outlet		1¼"	
Electrical Data						
Voltage	1/N/PE-230V		Insulation class		F	
Motor rating P1	0.32kW		Winding thermost	tat	Yes	
Motor rating P2	0.2kW		Motor protection		Integrated	b
Current	1.4A		Plug		Safety	
Type of enclosure	IP 68					
U3						
Туре	Code No.	Power	line	Wires		Weight
With built-in level control U3 KS, 4m cable	JP50000	4m H0	7RN-F	3G1,0		5.5kg

Notes:

This unit is for wastewater only

- Ensure the location of the DrainMinor enables the lid to be easily removed for regular inspection and maintenance
- If the discharge pipework connection to a soil stack, manhole etc. is below the discharge outlet of the tank, an anti-syphon unit must be fitted at the highest point of the discharge pipework
- Warranty: The DrainMinor 30 (240V) comes complete with a one year warranty.

Pump Technology Ltd. - 0118 9821 555 - www.pumptechnology.co.uk

Official Distributor and Stockist Authorised by Jung Pumpen GmbH

3 of 3

Pump Technology Ltd. reserves the right to change the specification without prior notice.

DrainMinor 30 (240V) Part No. 111 Data Sheet Rev. 1 14.12.2022

JUNG



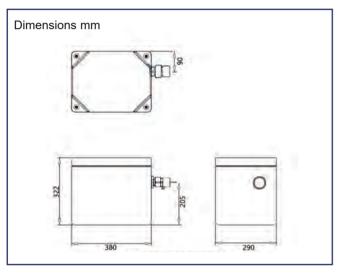
DRAINMINOR 30 SL (240V) (Wastewater Pumping System)



DrainMinor 30 SL Part No 113 (Wastewater Pumping System. Ideal for wastewater containing mildly corrosive chemicals. 20 parts per million concentration)

General Description:

DrainMinor 30 SL features a heavy-duty tank and submersible pump for automatically pumping wastewater. This small pump features a shaft mechanical seal rather than lip seals, therefore it is suitable for applications like - Laboratories, vets, dentists, hairdresser, janitor sinks and coffee shops where excess coffee granules and milk skin is being washed down a sink.



Good for the Environment:

DrainMinor tanks are made from Recyclable Polyethylene.

Recycling polyethylene is highly cost effective and therefore successful. It is greener than incineration, far more ecofriendly than landfill disposal and easier to use when manufacturing products such as toys, recycling bins, envelopes and much more.

Tank:

Manufactured from recyclable polyethylene and fully rigged with internal pipe work and non-return valve. The lid is held in place with easy-to-remove hand screws and sits on a custom moulded, fitted rubber seal.

Tank Inlets:

To suit site layout, all inverts should be brought into the side of the tank by drilling a hole and using an appropriate tank connector. Minimum invert height 110 mm.

Tank Outlet:

Fitted 1¼" BSP male thread discharge outlet (NRV supplied female thread)

Tank Venting:

The tank is fitted with its own vent.

Pump Technology Ltd. - 0118 9821 555 - www.pumptechnology.co.uk





DATA SHEET DRAINMINOR 30 SL (240V) (Wastewater Pumping System)

Pump:

- For saline solutions up to 15 % salinity
- Cooling jacket for motor housing
- Low level pumping by detachable strainer base
- Flushing device activatable and deactivatable
- Variable discharge branch with closable ventilation
- Run dry protection
- EIP Technology
- SiC mechanical seal
- Moisture sealed cable inlet

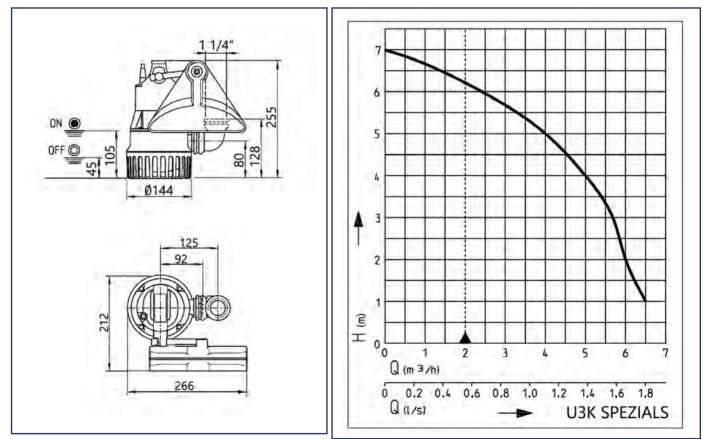
Description:



The heavy duty centrifugal submersible drainage pump U3K SPEZIAL is suitable for dealing with wastewater and capable of handling soft solids up to 10mm in particle size.

The U3K SPEZIAL is a variant of the U3k (with Mechanical shaft seal) and designed to pump wastewater containing mildly corrosive chemicals (20 parts per million concentration)

Dimensions/switching points U3 KS (mm)



Pump Technology Ltd. - 0118 9821 555 - www.pumptechnology.co.uk





DRAINMINOR 30 SL (240V) (Wastewater Pumping System)

Scope of Supply

Pump ready for connection acc. to EN 12050 with 90° , $1\frac{1}{4}^{"}$ female connection elbow, 4m cable with automatic level float switch.

Mechanical Data			
Pump	Vertical single stage	Run dry protection	Yes
Free Passage	10 mm	Shaft	Stainless Steel
Bearing	Ball bearing, grease- lubricated	Impeller Motor housing	Vortex impeller, GFK Stainless Steel
Seal on motor side	Rotary shaft seal	Pump housing	GRP
Oil chamber	Yes	Submersible	Yes
Seal on medium side	SiC mechanical seal	Pressure outlet	1¼"
Electrical Data			
Voltage	1/N/PE-230V	Type of enclosure	IP 68
Motor rating P1	0.32kW	Insulation class	В
Motor rating P2	0.2kW	Winding thermostat	Yes
Current	1.4A	Motor protection	Integrated
Type of enclosure	3G1,0	Plug	Safety
U3 SPEZIAL			
Туре	Code No.	Power line	Weight
With built-in level control U3 KS spezial, 4m cable	JP50005	4m H07RN-F	3.7kg

Notes:

This unit is for wastewater only

- Ensure the location of the DrainMinor enables the lid to be easily removed for regular inspection and maintenance
- If the discharge pipework connection to a soil stack, manhole etc. is below the discharge outlet of the tank, an anti-syphon unit must be fitted at the highest point of the discharge pipework
- Warranty: The DrainMinor 30 SL (240V) comes complete with a one year warranty.

Pump Technology Ltd. - 0118 9821 555 - www.pumptechnology.co.uk

Official Distributor and Stockist Authorised by Jung Pumpen GmbH

Pump Technology Ltd. reserves the right to change the specification without prior notice.

DrainMinor 30 SL (240V) Part No. 113 Data Sheet Rev. 1 15.12.2022

JUNG

3 of 3



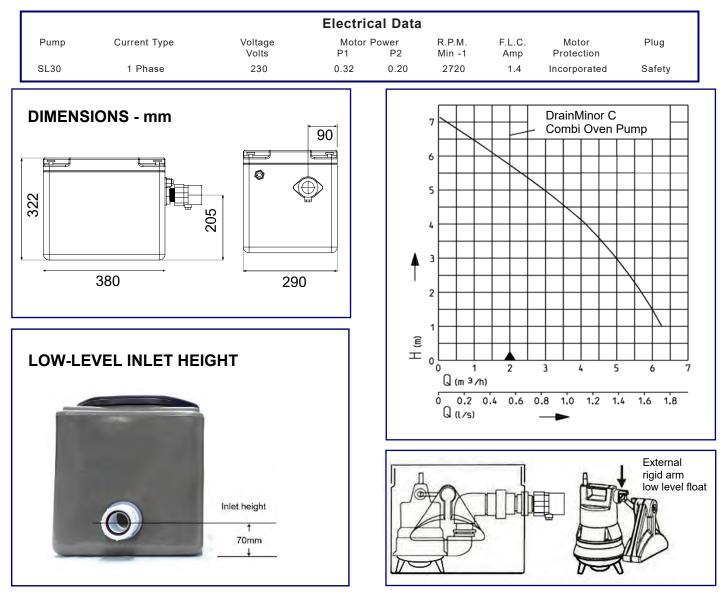


DRAINMINOR C (240V) (Combi Oven Pump)

DRAINMINOR C (240V) (Combi Oven Pump) Part No. 113 C These units have been designed to pump hot wastewater from single or multiple combination ovens. A sink or basin can also be connected.

Key features: Low-level inlet (70mm base to centreline), submersible pump with rigid external float arm, low level float and mechanical shaft seal for reliable operation and long life.

The pump will handle hot water up to 60°C, or even higher temperatures for short periods and can deal with up to 10 mm solids.



The **DRAINMINOR C** comes complete with a one year warranty.



DATA SHEET DRAINMINOR C (Combi Oven Pump) GOOD FOR THE ENVIRONMENT

DrainMinor tanks are made from Recyclable Polyethylene.

Recycling polyethylene is highly cost effective and therefore successful. It is greener than incineration, far more eco-friendly than landfill disposal and easier to use when manufacturing products such as toys, recycling bins, envelopes and much more.

DrainMinor C: This consists of a durable tank manufactured from polyethylene laminate.

Vent: An integrated, activated charcoal filter is built into the lid of the unit.

Quantity: Rigid Polyethylene tank with encapsulated seal and easy-to-remove lid. The tank is recyclable.

Inverts: Single or multiple inverts to be made to the tank using tank connectors.

Outlets: The tank has a 1¹/₄" BSP discharge outlet.

Pump Type SL30

Vertical, single-stage, submersible, max. Soft solids 10 mm. Volute casing with 1¹/₄" (male) radial pressure branch.

Bearings

Common shaft for pump and motor, mounted in ball bearings and grease lubricated for life.

Seal

Shaft sealing by means of silicon carbide mechanical seal, oil chamber and inboard shaft sealing ring, safe to run dry for short periods.

Motor

Submersible motor, type of enclosure IP 68, insulation class B, starting via plug or automatic circuit. Completely water tight cable entry.

Materials

Motor housing in high-grade steel, volute casing, impeller and control head in plastic (GRP), shaft in stainless steel, rubber insulated flexible cable.

Note:

For continuously rated hot wastewater pumping up to 90°C please see DrainMajor 730HES.





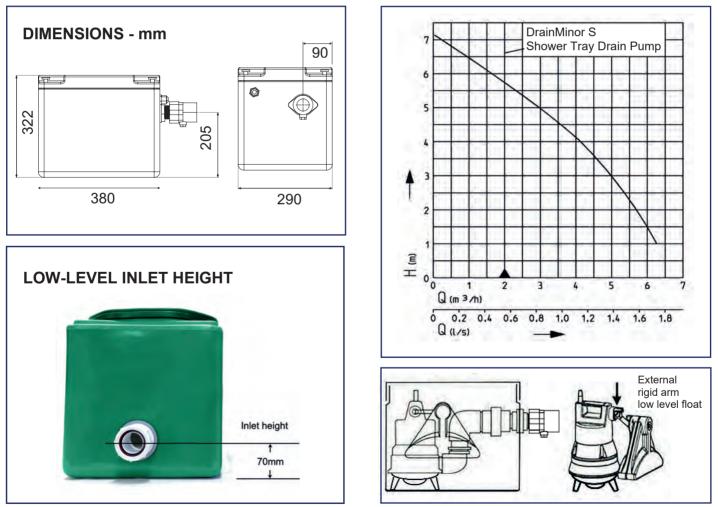
DATA SHEET DRAINMINOR S (240V) (Shower Tray Drain Pump)

DRAINMINOR S (240V) (Shower Tray Drain Pump) Part No 113S These units have been designed to pump hot wastewater from one or more shower drain trays. A sink or basin can also be connected.

Key features: Low-level inlet (70 mm base to centre line) submersible pump with rigid external float arm, low level float and mechanical shaft seal for reliable operation and long life.

The pump will handle hot water up to 60°C, or even higher temperatures for short periods and can deal with shampoos and gels etc.

Electrical Data								
Pump	Current Type	Voltage Volts	Motor P1	Power P2	R.P.M. Min -1	F.L.C. Amp	Motor Protection	Plug
SL30	1 Phase	230	0.32	0.20	2720	1.4	Incorporated	Safety



The **DRAINMINOR S** comes complete with a one year warranty.



DRAINMINOR S (Shower Tray Drain Pump)



GOOD FOR THE ENVIRONMENT

DrainMinor tanks are made from Recyclable Polyethylene.

Recycling polyethylene is highly cost effective and therefore successful. It is greener than incineration, far more eco-friendly than landfill disposal and easier to use when manufacturing products such as toys, recycling bins, envelopes and much more.

DrainMinor C: This consists of a durable tank manufactured from polyethylene laminate.

Vent: An integrated, activated charcoal filter is built into the lid of the unit.

Quantity: Rigid Polyethylene tank with encapsulated seal and easy-to-remove lid. The tank is recyclable.

Inverts: Single or multiple inverts to be made to the tank using tank connectors.

Outlets: The tank has a 1¹/₄" BSP discharge outlet.

Pump Type SL30

Vertical, single-stage, submersible. Volute casing with 1¹/₄" (male) radial pressure branch.

Bearings

Common shaft for pump and motor, mounted in ball bearings and grease lubricated for life.

Seal

Shaft sealing by means of silicon carbide mechanical seal, oil chamber and inboard shaft sealing ring, safe to run dry for short periods.

Motor

Submersible motor, type of enclosure IP 68, insulation class B, starting via plug or automatic circuit. Completely water tight cable entry.

Materials

Motor housing in high-grade steel, volute casing, impeller and control head in plastic (GRP), shaft in stainless steel, rubber insulated flexible cable.